Editors' Suggestion Featured in Physics

From granular collapses to shallow water waves: A predictive model for tsunami generation

Wladimir Sarlin , 1,* Cyprien Morize , 1,† Alban Sauret , and Philippe Gondret 1 ¹Université Paris-Saclay, CNRS, Laboratoire FAST, F-91405 Orsay, France ²Department of Mechanical Engineering, University of California, Santa Barbara, California 93106, USA



(Received 11 March 2022; accepted 29 July 2022; published 13 September 2022)

In this article, we present a predictive model for the amplitude of impulse waves generated by the collapse of a granular column into a water layer. The model, which combines the spreading dynamics of the grains and the wave hydrodynamics in shallow water, is successfully compared to a large dataset of laboratory experiments, and captures the influence of the initial parameters while giving an accurate prediction. Furthermore, the role played on the wave generation by two key dimensionless numbers, i.e., the global Froude number and the relative volume of the immersed deposit, is rationalized. These results provide a simplified, yet comprehensive, physical description of the generation of tsunami waves engendered by large-scale subaerial landslides, rockfalls, or cliff collapses in a shallow water.

DOI: 10.1103/PhysRevFluids.7.094801

I. INTRODUCTION

Tsunamis are among the most destructive natural disasters for human coastal settlements. While events generated by earthquakes have been extensively studied [1-4], several past or potential occurrences of high amplitude waves arising from large-scale landslides have also been reported in past decades [5–9], which constitutes a grand challenge in environmental fluid mechanics [10]. The 1958 Lituya Bay tsunami, featuring the highest recorded wave runup of 524 m [6], is reminiscent of the importance of understanding the physics underlying such events, for reliable hazard assessments.

A relevant approach is to experimentally model landslides and pyroclastic flows using a granular material [6,11–18]. Although the finding of constitutive laws for granular media remains challenging, and is still attracting many research activities [19-23], canonical experimental configurations have been developed to study geophysical flows, such as the granular collapse experiment [24–36]. In this situation, a column of dry grains, suddenly released, falls vertically while spreading horizontally under the effect of gravity. The resulting final deposit height H_{∞} and runout distance $\Delta L_{\infty} = L_{\infty} - L_0$ both depend on the aspect ratio a of the column, i.e., the ratio of its initial height H_0 to width L_0 , through nontrivial scaling laws [26,27]. The aspect ratio also influences the characteristic timescale of the horizontal spreading [32,36]. In the case of an immersed granular collapse, similar scaling laws are obtained for the final morphology of the deposit [37–39]. An interesting feature of the granular collapse experiment was its ability to compare successfully with large-scale geophysical events [11].

This experimental configuration has also been used recently to generate impulse waves of geophysical interest, by releasing the grains into a water layer of depth h_0 [40–45]. Several dimensionless parameters have been observed to be important for the wave generation. The most intuitive

^{*}wladimir.sarlin1@universite-paris-saclay.fr

[†]cyprien.morize@universite-paris-saclay.fr

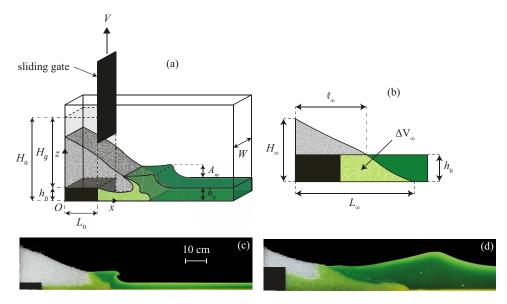


FIG. 1. (a) 3D view of the experimental setup, showing the initial granular column of height H_g and width L_0 , the initial fluid depth h_0 , the channel width W, and the maximum wave amplitude A_m . (b) 2D view of the final granular deposit of height H_∞ , runout length L_∞ , immersed volume ΔV_∞ , and front position ℓ_∞ at $z=h_0$. (c), (d) Impulse waves generated by the collapse of a column with $H_g=39$ cm and $L_0=10$ cm: (c) bore wave for $h_0=3$ cm and (d) solitary wave for $h_0=10$ cm (movies are available in Supplemental Material [48]).

is the Froude number, that can be defined in two ways: globally as $Fr_0 = \sqrt{H_0/h_0}$ [40,41,45], which compares the typical vertical free-fall velocity $\sqrt{gH_0}$ of the grains to the velocity $\sqrt{gh_0}$ of linear gravity waves in shallow water, or locally as $Fr_f = v_m/\sqrt{gh_0}$, with v_m the maximum horizontal velocity of the granular front at the water surface [42,44]. In particular, the wave amplitude was related analytically to Fr_f through weakly nonlinear scalings [44], or with the linear approximation $A_m/h_0 \simeq 1.2 \ Fr_f$ [42,47]. In addition, the wave amplitude A_m was found to be linked to the final immersed volume of grains ΔV_∞ , which can be measured in the field, and allows back calculations of former events [43]. However, so far a unifying model relating the wave amplitude to the initial geometry of the column and the water depth remains elusive. Such an attempt was made recently through the study of the collapse of a Newtonian viscous fluid into a water layer [46]. Nevertheless, this configuration is closer to a dam-break problem and does not account for the granular nature of the landslide. As a result, the prediction of the wave amplitude following a granular collapse currently relies on empirical fits, without relevant physical model.

In the present study, a predictive model for the wave amplitude in shallow water conditions is introduced, by coupling the dynamics of the granular collapse highlighted in Ref. [36] with the wave hydrodynamics elucidated in Ref. [44]. The influence of the initial parameters is revealed by the model, which therefore captures the role played by the initial Froude number Fr_0 and also explains how the final volume of immersed grains ΔV_{∞} is related to the wave generation. The model is successfully compared with an extended dataset of experiments.

II. EXPERIMENTAL SETUP

The two-dimensional experimental setup, sketched in Fig. 1(a), consists in a 2 m × 0.30 m × 0.15 m reservoir, filled up to a height h_0 with water [42,44]. A rectangular dry granular column of initial height H_g and width L_0 rests on a solid step of height h_0 , and is retained by a sliding gate. The following ranges of initial parameters were investigated: 9 cm $\leq H_g \leq$ 50 cm, 2.5 cm \leq

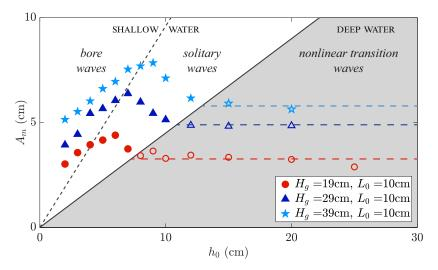
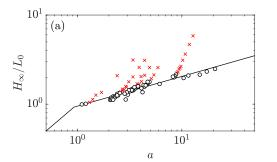


FIG. 2. Evolution of the maximum wave amplitude A_m with the fluid depth h_0 , for three different initial granular columns of same width L_0 but different height H_g . The horizontal dashed lines indicate the saturation of A_m at large h_0 . Full symbols refer to shallow water waves, while empty symbols correspond to deep water waves. The shaded area corresponds to deep water waves, where $A_m \lesssim 0.45h_0$, and the black dashed line (--) represents the observed limit between bore and solitary waves ($A_m \simeq 0.96h_0$).

 $L_0 \le 20$ cm, and 2 cm $\le h_0 \le 25$ cm. The total height $H_0 = H_g + h_0$ from the bottom plane and the aspect ratio $a = H_0/L_0$ of the initial column were thus varied in the ranges 11 cm $\leq H_0 \leq$ 59 cm and $1 \lesssim a \lesssim 21$, respectively. This allowed us to explore a larger range of initial parameters, especially for the aspect ratio, than in previous studies [41,42,44]. The grains are monodisperse glass beads of mean diameter d=5 mm, density $\rho=2.5$ g cm⁻³ with a dense packing fraction $\phi\simeq0.64$. Using the same grains for all experiments is motivated by a previous study [42], which showed that the maximum amplitude of the generated wave does not significantly depend on the grains' size and density, at least for millimeter-scale grains denser than water. At the beginning of the experiment, the gate is quickly lifted at $V = 1 \text{ m s}^{-1}$ to ensure no significant influence of the release process on the collapse dynamics [36]. The solid step restricts fluid perturbations induced by the withdrawal of the gate [41]. The grains fall under the effect of gravity into water, leading to the formation of an impulse wave, as illustrated in Figs. 1(c) and 1(d). The video recordings are then processed to extract the maximum amplitude A_m reached by the wave, and the maximum horizontal velocity $v_m = d\ell/dt$ of the advancing granular front at the water surface $z = h_0$ [44]. In addition, the final morphology of the deposit is characterized by measuring the final runout distance L_{∞} , height H_{∞} , volume ΔV_{∞} of immersed grains, and position ℓ_{∞} of the granular front at $z=h_0$, as illustrated in Fig. 1(b).

III. INFLUENCE OF THE INITIAL PARAMETERS ON THE GENERATED WAVE AND FINAL DEPOSIT

The evolution of the maximum wave amplitude A_m with the water depth h_0 is presented in Fig. 2 for three initial geometries of the column. For a given column geometry, A_m first increases with h_0 at the shallowest depths, then decreases for intermediate depths, before saturating at a constant asymptotic value. When the initial fluid depth h_0 is small compared to the column height H_g , the collective motion of the spreading grains is mainly horizontal, and the advancing front is similar to a piston pushing the water, as illustrated in Figs. 1(c) and 1(d) (see also Supplemental Material [48]). This situation leads to the formation of either transient bore $(A_m \gtrsim 0.96h_0)$ or solitary



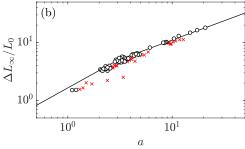


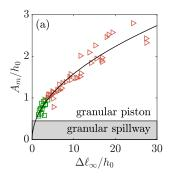
FIG. 3. (a) Relative final height H_{∞}/L_0 and (b) runout distance $\Delta L_{\infty}/L_0$ reached by the final deposit as a function of the aspect ratio of the initial column $a=H_0/L_0$. (—) Power laws $H_{\infty}/L_0=\alpha a^n$ (with $\alpha=1$ and n=1 when $a\lesssim 0.93$, and $\alpha=0.95$ and n=1/3 when $a\gtrsim 0.93$), and $\Delta L_{\infty}/L_0=\beta a^m$ (with $\beta=1.65$ and m=1 when $a\lesssim 3$, and $\beta=2.38$ and m=2/3 when $a\gtrsim 3$). (o) Experiments of bore and solitary waves which are not significantly affected by the presence of the solid step. (\mathbf{x}) Bore and solitary waves with a noticeable influence of the solid step, and nonlinear transition waves.

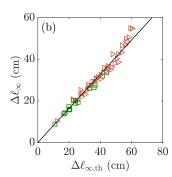
 $(0.45h_0 \lesssim A_m \lesssim 0.96h_0)$ waves [44]. In that case, the generation mechanism, i.e., the advancing granular front pushing water like a moving piston, is in agreement with recent numerical simulations which finely reproduced a specific geophysical case with a complex topography [9], although the initial conditions are quite different than from our model laboratory configuration. On the contrary, when h_0 is of the order or greater than H_g , the grains have essentially a vertical motion, closer to a "granular spillway" situation, in which a finite volume of grains discharges into deep water (see Supplemental Material [48]). This regime departs from shallow water conditions and leads to the formation of the so-called nonlinear transition waves for which $A_m \lesssim 0.45h_0$ [44]. Increasing the initial height H_g of the column, while keeping the other initial parameters constant, systematically leads to higher values for the wave amplitude. In the following, the study focuses on shallow water waves $(A_m \gtrsim 0.45h_0)$, whose understanding is of significant importance for risk assessments as bore waves are potentially very destructive in enclosed fjord scenarios [8], while at the same time solitary waves can propagate and distribute part of the collapse energy far from the source.

In the present configuration, the generated wave is a direct consequence of the granular collapse. Therefore, it is interesting to focus also on the main features of the final granular deposit, characterized by its final height H_{∞} and runout distance $\Delta L_{\infty} = L_{\infty} - L_0$. In the dry case, these two final parameters, rescaled by the initial width of the column, H_{∞}/L_0 and $\Delta L_{\infty}/L_0$, are known to be governed mainly by the initial aspect ratio a of the column, and slightly influenced by the material and frictional properties of the grains and the substrate [26,27,29,31]. Figures 3(a) and 3(b) show the evolution of H_{∞}/L_0 and $\Delta L_{\infty}/L_0$, respectively, as a function of a. In the present experiments, the initial granular column stands on a solid step of height h_0 , and one may expect that the final deposit may be different from the one that would occur without a solid step. The initial dataset is thus subdivided into two parts: (o) the experiments for which the solid step has no significant influence on the final deposit, i.e., where $H_0/h_0 \geqslant 4$ and $h_0 \leqslant L_0$ according to [49], and (x) those impacted by the presence of the step. For the first set (o), the relative final height H_{∞}/L_0 [Fig. 3(a)], and runout distance $\Delta L_{\infty}/L_0$ [Fig. 3(b)] are then fitted by piecewise power laws of the initial aspect ratio, following Lajeunesse et al. [26]:

$$\frac{H_{\infty}}{L_{0}} = \alpha a^{n} = \begin{cases} a & \text{for } a \lesssim 0.93, \\ 0.95a^{1/3} & \text{for } a \gtrsim 0.93, \end{cases}$$

$$\frac{\Delta L_{\infty}}{L_{0}} = \beta a^{m} = \begin{cases} 1.65a & \text{for } a \lesssim 3, \\ 2.38a^{2/3} & \text{for } a \gtrsim 3, \end{cases}$$
(1)





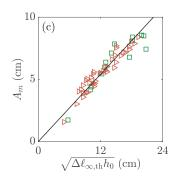


FIG. 4. (a) Relative maximum amplitude A_m/h_0 of the wave as a function of the relative final extension of the granular front $\Delta \ell_{\infty}/h_0$, with (—) $A_m/h_0 = 0.50\sqrt{\Delta \ell_{\infty}/h_0}$. (b) Comparison between the measurement of $\Delta \ell_{\infty}$ and the model prediction $\Delta \ell_{\infty,\text{th}}$. (—) $\Delta \ell_{\infty} = 0.82\Delta \ell_{\infty,\text{th}}$. (c) A_m as a function of $\sqrt{\Delta \ell_{\infty,\text{th}}}h_0$, with (—) Eq. (4). Symbols designate (\triangleright) bore and (\square) solitary waves. The shaded area in (a) corresponds to the deep water waves region where $A_m \lesssim 0.45h_0$.

where the prefactors α and β are slightly dependent on the material and frictional properties (except the trivial value $\alpha=1$ for low enough aspect ratios) [28,31,35], and would also be impacted by the presence of cohesion [14,50]. Therefore, using different grain or substrate properties would require one to adjust these coefficients accordingly. The exponents of Eqs. (1) differ from two-dimensional (2D) to three-dimensional (3D) configurations [26,27], and are a signature of the gravity-driven dynamics of the collapse [30]. It should be mentioned that although no experimental data are available here at low aspect ratio ($a \leq 0.93$), the scaling $H_{\infty}/L_0 = a$ is represented, as this case corresponds to the trapezoidal final shape of the deposit already described by previous work [26,27,30,34,36], where only a fraction of the initial granular column collapses, so that $H_{\infty} = H_0$. The second set (\mathbf{x}) of experiments deviates significantly from the scalings of Eqs. (1) for the final height as well as for the runout distance. These data are either impacted by the presence of the solid step or depart from shallow water conditions (deep water waves), and are therefore not considered in the following.

IV. A PREDICTIVE MODEL FOR THE WAVE AMPLITUDE

To understand the bell-shaped curves for $A_m(h_0)$ in shallow water, as illustrated in Fig. 2, the local Froude number $\operatorname{Fr}_f = v_m/\sqrt{gh_0}$ needs to be related to the initial parameters of the granular column as it is known that, at first order, $A_m/h_0 \simeq 1.2 \ \operatorname{Fr}_f [42,47]$. The granular front velocity v_m is expected to scale as $\Delta \ell_\infty/\tau_x$, where $\Delta \ell_\infty = \ell_\infty - L_0$ is the front position of the final deposit and τ_x the typical spreading time of the granular mass, both taken at $z = h_0$. In a recent study, τ_x was shown to be proportional to $\sqrt{\Delta \ell_\infty/g}$ [36]. Using this result, Fr_f may be estimated as

$$\operatorname{Fr}_{f} = \frac{v_{m}}{\sqrt{gh_{0}}} \propto \frac{\Delta\ell_{\infty}}{\tau_{r}\sqrt{gh_{0}}} \propto \sqrt{\frac{\Delta\ell_{\infty}}{h_{0}}},\tag{2}$$

and therefore A_m/h_0 is also expected to scale as $\sqrt{\Delta \ell_\infty/h_0}$, due to the aforementioned approximate linear relation between A_m/h_0 and Fr_f . Figure 4(a) presents the rescaled wave amplitude A_m/h_0 as a function of $\Delta \ell_\infty/h_0$ for (\triangleright) bore and (\square) solitary waves. All experimental data corresponding to shallow water waves collapse onto a master curve of equation $A_m/h_0 \simeq 0.5\sqrt{\Delta \ell_\infty/h_0}$. Therefore, in this case the moving granular front acts like a piston pushing the water, whose velocity would be coupled to its stroke, as highlighted by Eq. (2).

An estimate of the typical horizontal extension $\Delta \ell_{\infty,\text{th}}$ can be obtained by assuming a triangular shape for the final deposit: $\Delta \ell_{\infty,\text{th}} = \Delta L_{\infty} - h_0 L_{\infty}/H_{\infty}$. Using Eqs. (1) the final runout distance at

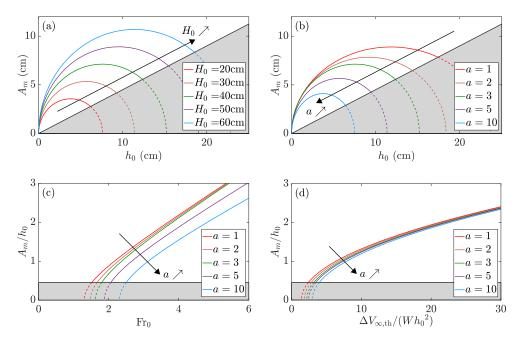


FIG. 5. (a), (b) Maximum wave amplitude A_m , given by Eq. (5), as a function of the water depth h_0 , for (a) different initial height H_0 with the same aspect ratio a=3 and (b) different a with $H_0=40$ cm. (c), (d) A_m/h_0 as a function of (c) Fr₀ as given by Eq. (6) and (d) $\Delta V_{\infty,\text{th}}/(W h_0^2)$ as given by Eq. (7), for $H_0=40$ cm and different a. Shaded areas are the same as in Fig. 2.

 $z = h_0$ is thus expected to be given by the relation

$$\Delta \ell_{\infty, \text{th}} = \beta a^{m-1} H_0 - \frac{1 + \beta a^m}{\alpha a^n} h_0. \tag{3}$$

In Fig. 4(b), the measured front position $\Delta\ell_{\infty}$ of the final deposit is compared with the prediction of Eq. (3). The relation $\Delta\ell_{\infty}=0.82\Delta\ell_{\infty,\text{th}}$ captures all the experiments, with a prefactor revealing a systematic overestimate of $\Delta\ell_{\infty}$ by the model, as the final deposit is not perfectly triangular, but presents some curvature instead [26,27,30,36]. From the two fits of Figs. 4(a) and 4(b), the wave amplitude should be given by

$$A_m = 0.45\sqrt{\Delta \ell_{\infty, \text{th}} h_0}.$$
 (4)

The prediction given by Eq. (4) fits the data well, as presented in Fig. 4(c), which reveals that the model captures the physics behind the wave generation in shallow water. By inserting Eq. (3) into Eq. (4), the wave amplitude can be expressed as a function of the initial parameters H_0 , L_0 , and h_0 to obtain

$$A_m = 0.45 h_0 \sqrt{\beta \left(\frac{H_0}{L_0}\right)^{m-1} \frac{H_0}{h_0} - \frac{1 + \beta (H_0/L_0)^m}{\alpha (H_0/L_0)^n}},$$
 (5)

where the coefficients α , β , n, and m are given in Eqs. (1).

To highlight the influence of the initial parameters on the wave amplitude, Figs. 5(a) and 5(b) report the prediction of A_m given by Eq. (5) as a function of h_0 for a=3 and different values of H_0 from 20 to 60 cm [Fig. 5(a)], and for $H_0=40$ cm and different values of a from 1 to 10 [Fig. 5(b)]. In all cases, we observe that $A_m \sim h_0^{1/2}$ for the shallowest depths, then reaches a maximum value before decreasing. Note that this maximum, as well as the critical depth at which it occurs, both increase linearly with H_0 when a is constant (see Appendix for more details). The present model

reproduces thus well the bell-shaped part of the curves obtained in Fig. 2 which were also observed in previous experimental studies [16,42].

Let us now explore the prediction of the model for the wave generation as a function of two dimensionless numbers, reflecting either the initial state or the final deposit of the collapse: the global Froude number $\text{Fr}_0 = \sqrt{H_0/h_0}$ [40–42,45] and the relative volume $\Delta V_{\infty}/(W h_0^2)$ of the immersed deposit [43]. Using Eq. (5) straightforwardly leads to

$$\frac{A_m}{h_0} = 0.45 \sqrt{\beta a^{m-1} Fr_0^2 - \frac{1 + \beta a^m}{\alpha a^n}}.$$
 (6)

In addition, within the present model the final immersed deposit would have a trapezoidal shape, of volume $\Delta V_{\infty,\text{th}} = (\Delta L_{\infty} + \Delta \ell_{\infty,\text{th}})W h_0/2$. As a result, Eq. (4) leads to

$$\frac{A_m}{h_0} = 0.45 \sqrt{2 \frac{\Delta V_{\infty, \text{th}}}{W h_0^2} - \frac{\Delta L_{\infty}}{h_0}}.$$
 (7)

The relative wave amplitude predicted by Eqs. (6) and (7) is presented in Figs. 5(c) and 5(d), respectively, for different initial aspect ratios from 1 to 10 and $H_0 = 40$ cm. In both cases, A_m/h_0 increases monotonically with a sublinear shape. Note that the influence of the aspect ratio on the relative wave amplitude is almost imperceptible when varying the rescaled volume of the immersed deposit in Fig. 5(d), but is non-negligible when the global Froude number is varied, as in Fig. 5(c).

V. COMPARISON WITH THE EXPERIMENTS

In Fig. 6(a), the prediction of the wave amplitude A_m using Eq. (5) is compared to the experiments from Fig. 2. The numerical prefactors found by the best fit for each initial geometry are in the range [0.42–0.49], i.e., very close to the value 0.45 of Eq. (5). A good agreement is observed in shallow water conditions, as the bell-shaped curves are correctly reproduced. As expected, the present model fails in predicting the plateau values observed for deep water waves $(A_m \lesssim 0.45h_0)$ since the model is not valid under these conditions. The relative wave amplitude A_m/h_0 is also reported as a function of Fr₀ in Fig. 6(b), alongside the model curves obtained for identical initial granular columns. All experimental data are within the collection of model curves from Eq. (6), with a sublinear increase of A_m/h_0 with Fr₀ for a given a. The influence of the aspect ratio is also well captured in the investigated range, as shown by the experiments (∇) with the most slender initial columns, that are significantly below the other data (corresponding to lower values of a). Therefore, at first order, the global Froude number Fr₀ governs the relative wave amplitude, but with a noticeable effect of the initial aspect ratio. It is also interesting to consider the correlation between the relative wave amplitude and the relative volume of immersed deposit. To do so, we first compare the model prediction for the volume of the immersed deposit $\Delta V_{\infty,\text{th}}$ with the experimental measurements of ΔV_{∞} . Figure 6(c) shows that there is a good correlation between them. A linear trend of slope 0.65 fits well the data, showing that the predicted volume overestimates the measurements in a systematic way, here again because the final immersed deposit is not perfectly trapezoidal. Using this result, it is possible to compare A_m/h_0 to $\Delta V_{\infty}/(W h_0^2)$ for all experiments and to draw the corresponding model curves, as shown in Fig. 6(d). The agreement between the experiments and the predictions allows one to explain the strong link existing between $\Delta V_{\infty}/(W h_0^2)$ and the generated wave, which was previously reported [43]. This correlation is a striking result, that may appear surprising, but one needs to keep in mind that the final deposit is the result of the gravity-driven collapse and is thus reminiscent of its dynamics. The empirical equation for the wave amplitude given in [43] is also reported in Fig. 6(d), to highlight that the present model better captures the experimental data in the whole range of shallow water conditions.

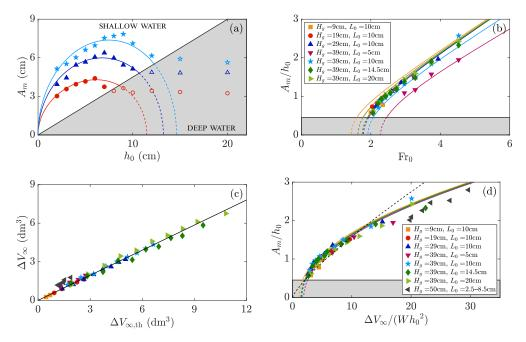


FIG. 6. (a) A_m as a function of h_0 , for the experiments of Fig. 2. (b) A_m/h_0 as a function of the global Froude number Fr₀. (c) Comparison between the experimental and predicted immersed volumes, with (—) $\Delta V_{\infty} = 0.65 \Delta V_{\infty,\text{th}}$. (d) A_m/h_0 as a function of the relative volume $\Delta V_{\infty}/(Wh_0^2)$ of the immersed deposit, with (--) the empirical law $A_m/h_0 = 0.25[\Delta V_{\infty}/(Wh_0^2)]^{0.8}$ from [43]. The colored solid lines in (a), (b), and (d) correspond to the model predictions for the same initial granular columns as in the experiments, and the shaded areas are the same as in Fig. 2.

VI. CONCLUSION

The amplitude A_m of the impulse wave generated by the collapse of a granular column in a shallow water of depth h_0 can be predicted by combining the spreading dynamics of the grains [36], relating the initial parameters of the column to the local Froude number Fr_f based on the advancing granular front at the water surface, and the wave hydrodynamics linking Fr_f to A_m [44]. In this situation, the spreading motion of the grains indeed behaves as a peculiar piston, whose velocity is coupled with its stroke. The present model explicits the evolution of A_m as a function of the initial parameters H_0 , L_0 , and h_0 . In addition, it highlights the important role played by the global Froude number $\text{Fr}_0 = \sqrt{H_0/h_0}$ and the relative volume $\Delta V_\infty/(W h_0^2)$ of the immersed deposit. It explains why these different dimensionless numbers have been observed to play a key role in previous studies [40,42,43,45].

It is worth noting that the numerical prefactors obtained in the model slightly depend on the considered granular matter. Therefore, one would need to adjust their values to apply the present model to other materials. Within these minor adjustments, this predictive model should work in similar configurations, for instance for the ones explored experimentally [40,41] or numerically [45] in previous studies, provided that the shallow water condition is fulfilled. For deep water conditions, a predictive model remains to be developed. The present model should be adapted accordingly for the topographies and bathymetries that are specific in the field, by expressing the maximum velocity of the granular front in the impact region, to derive the relevant Froude number in that case. For post-mortem analysis in the field based on the measurements of the final immersed deposits, the present model could be used without significant adjustments. Indeed, there is a trace of the gravity-driven dynamics in the final deposit, as shown by the good correlation of Eq. (7) with all the data for very different columns with a large range of investigated aspect ratios. In order to investigate

3D effects that may be important in real cases, in particular in the collapse of volcanic islands such as the 2018 Krakatau event [7], the study of waves generated by the collapse of cylindrical columns instead of rectangular ones would be of great interest. Indeed, the scaling laws for the final deposit are known to be different in this case [24,25]. In addition, a 3D context would make the wave hydrodynamics more complex.

ACKNOWLEDGMENTS

The authors are grateful to J. Amarni, A. Aubertin, L. Auffray and R. Pidoux for the elaboration of the experimental setup.

The authors declare no conflict of interest.

APPENDIX: CRITICAL DEPTH FOR A MAXIMUM WAVE AMPLITUDE

It is interesting here to provide a discussion on the critical water depth at which the maximum wave amplitude is reached, for the collapse of a granular column of a given aspect ratio, as observed in the bell-shaped curves of Figs. 5(a) and 5(b). From Eqs. (3) and (4), one can obtain that the critical depth is given by $h_0^c = \Delta L_\infty H_\infty/(2L_\infty)$, which leads to the corresponding amplitude $A_m^c \simeq 0.45\sqrt{\Delta L_\infty^2 H_\infty/(4L_\infty)}$. For a column with a given aspect ratio a, leading to a given deposit, we can infer from these expressions that both h_0^c and A_m^c increase linearly with the initial height H_0 of the column, as can be observed in Fig. 5(a). To illustrate this point, from Eqs. (1) we can write h_0^c/H_0 in terms of the initial aspect ratio a of the granular column in the following manner:

$$\frac{h_0^c}{H_0} \simeq \begin{cases}
\frac{0.83a}{1 + 1.65a} & \text{for } a \lesssim 0.93, \\
\frac{0.78a^{1/3}}{1 + 1.65a} & \text{for } 0.93 \lesssim a \lesssim 3, \\
\frac{1.13}{1 + 2.38a^{2/3}} & \text{for } a \gtrsim 3.
\end{cases}$$
(A1)

These expressions thus show that h_0^c is proportional to H_0 when the aspect ratio of the column is kept constant.

The associated critical Froude number $Fr_0^c = \sqrt{H_0/h_0^c}$ is presented in Fig. 7 as a function of the aspect ratio of the column. It shows a nontrivial evolution with a, with a sharp decrease for low aspect ratio ($a \lesssim 0.93$), and an increasing region for higher values of a. It means that, for aspect

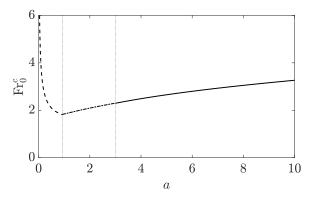


FIG. 7. Critical Froude number $Fr_0^c = \sqrt{H_0/h_0^c}$ at which the maximum wave amplitude is reached for the collapse of a granular column, as a function of the initial aspect ratio a. The line corresponds to Eqs. (A1) for the three domains separated by the two vertical dotted lines at a = 0.93 and a = 3.

ratios below 0.93, the maximum value for the amplitude of the wave is reached for h_0^c small when compared to the initial column height H_0 . Around $a \simeq 0.93$, the curve reaches a global minimum where $\operatorname{Fr}_0^c \simeq 1.8$, so that $h_0^c \simeq H_0/3.24$: It is the highest possible value of h_0^c when varying the initial aspect ratio of the column. Then, increasing a beyond this point again implies that the critical wave amplitude occurs with h_0^c increasingly small when compared to H_0 .

- S. Tadepalli and C. E. Synolakis, Model for the Leading Waves of Tsunamis, Phys. Rev. Lett. 77, 2141 (1996).
- [2] Utku Kânoğlu and C. Synolakis, Initial Value Problem Solution of Nonlinear Shallow Water-Wave Equations, Phys. Rev. Lett. 97, 148501 (2006).
- [3] C. E. Synolakis and E. N. Bernard, Tsunami science before and beyond Boxing Day 2004, Philos. Trans. R. Soc. A 364, 2231 (2006).
- [4] D. Dutykh, C. Labart, and D. Mitsotakis, Long Wave Run-Up on Random Beaches, Phys. Rev. Lett. 107, 184504 (2011).
- [5] S. N. Ward and S. Day, Cumbre Vieja volcano–potential collapse and tsunami at La Palma, Canary Islands, Geophys. Res. Lett. 28, 3397 (2001).
- [6] H. M. Fritz, F. Mohammed, and J. Yoo, Lituya Bay landslide impact generated mega-tsunami 50th anniversary, Pure Appl. Geophys. 166, 153 (2009).
- [7] S. T. Grilli, D. R. Tappin, S. Carey, S. F. L. Watt, S. N. Ward, A. R. Grilli, S. L. Engwell, C. Zhang, J. T. Kirby, L. Schambach *et al.*, Modelling of the tsunami from the December 22, 2018 lateral collapse of Anak Krakatau volcano in the Sunda Straits, Indonesia, Sci. Rep. 9, 11946 (2019).
- [8] N. Waldmann, K. Vasskog, G. Simpson, E. Chapron, E. W. N. Støren, L. Hansen, J.-L. Loizeau, A. Nesje, and D. Ariztegui, Anatomy of a catastrophe: Reconstructing the 1936 rock fall and tsunami event in Lake Lovatnet, Western Norway, Front. Earth Sci. 9, 671378 (2021).
- [9] M. Rauter, S. Viroulet, S. S. Gylfadóttir, W. Fellin, and F. Løvholt, Granular porous landslide tsunami modelling–the 2014 Lake Askja flank collapse, Nat. Commun. 13, 678 (2022).
- [10] T. Dauxois, T. Peacock, P. Bauer, C. P. Caulfield, C. Cenedese, C. Gorlé, G. Haller, G. N. Ivey, P. F. Linden, E. Meiburg *et al.*, Confronting grand challenges in environmental fluid mechanics, Phys. Rev. Fluids 6, 020501 (2021).
- [11] E. Lajeunesse, C. Quantin, P. Allemand, and C. Delacourt, New insights on the runout of large landslides in the Valles-Marineris canyons, Mars, Geophys. Res. Lett. 33, L04403(2006).
- [12] O. Roche, M. Attali, A. Mangeney, and A. Lucas, On the run-out distance of geophysical gravitational flows: Insight from fluidized granular collapse experiments, Earth Planet. Sci. Lett. **311**, 375 (2011).
- [13] S. Viroulet, A. Sauret, and O. Kimmoun, Tsunami generated by a granular collapse down a rough inclined plane, Europhys. Lett. 105, 34004 (2014).
- [14] V. J. Langlois, A. Quiquerez, and P. Allemand, Collapse of a two-dimensional brittle granular column: Implications for understanding dynamic rock fragmentation in a landslide, J. Geophys. Res. Earth Surf. 120, 1866 (2015).
- [15] E. K. Lindstrøm, Waves generated by subaerial slides with various porosities, Coast. Eng. 116, 170 (2016).
- [16] R. P. Mulligan and W. A. Take, On the transfer of momentum from a granular landslide to a water wave, Coast. Eng. 125, 16 (2017).
- [17] G. Bullard, R. Mulligan, and W. Take, An enhanced framework to quantify the shape of impulse waves using asymmetry, J. Geophys. Res. Oceans 124, 652 (2019).
- [18] A. Bougouin, R. Paris, and O. Roche, Impact of fluidized granular flows into water: Implications for tsunamis generated by pyroclastic flows, J. Geophys. Res. Solid Earth 125, e2019JB018954 (2020).
- [19] P. Jop, Y. Forterre, and O. Pouliquen, A constitutive law for dense granular flows, Nature (London) 441, 727 (2006).
- [20] M. Bouzid, M. Trulsson, P. Claudin, E. Clément, and B. Andreotti, Nonlocal Rheology of Granular Flows across Yield Conditions, Phys. Rev. Lett. 111, 238301 (2013).

- [21] D. L. Henann and K. Kamrin, Continuum Modeling of Secondary Rheology in Dense Granular Materials, Phys. Rev. Lett. 113, 178001 (2014).
- [22] S. Kim and K. Kamrin, Power-Law Scaling in Granular Rheology across Flow Geometries, Phys. Rev. Lett. 125, 088002 (2020).
- [23] J. Gaume, G. Chambon, and M. Naaim, Microscopic Origin of Nonlocal Rheology in Dense Granular Materials, Phys. Rev. Lett. 125, 188001 (2020).
- [24] E. Lajeunesse, A. Mangeney-Castelnau, and J. P. Vilotte, Spreading of a granular mass on a horizontal plane, Phys. Fluids **16**, 2371 (2004).
- [25] G. Lube, H. E. Huppert, R. S. J. Sparks, and M. A. Hallworth, Axisymmetric collapses of granular columns, J. Fluid Mech. 508, 175 (2004).
- [26] E. Lajeunesse, J. Monnier, and G. Homsy, Granular slumping on a horizontal surface, Phys. Fluids 17, 103302 (2005).
- [27] G. Lube, H. E. Huppert, R. S. J. Sparks, and A. Freundt, Collapses of two-dimensional granular columns, Phys. Rev. E 72, 041301 (2005).
- [28] N. J. Balmforth and R. R. Kerswell, Granular collapse in two dimensions, J. Fluid Mech. 538, 399 (2005).
- [29] R. Zenit, Computer simulations of the collapse of a granular column, Phys. Fluids 17, 031703 (2005).
- [30] L. Staron and E. Hinch, Study of the collapse of granular columns using two-dimensional discrete-grain simulation, J. Fluid Mech. **545**, 1 (2005).
- [31] L. Staron and E. J. Hinch, The spreading of a granular mass: Role of grain properties and initial conditions, Granul. Matter 9, 205 (2007).
- [32] L. Lacaze, J. C. Phillips, and R. R. Kerswell, Planar collapse of a granular column: Experiments and discrete element simulations, Phys. Fluids **20**, 063302 (2008).
- [33] L. Lacaze and R. R. Kerswell, Axisymmetric Granular Collapse: A Transient 3D Flow Test of Viscoplasticity, Phys. Rev. Lett. 102, 108305 (2009).
- [34] P.-Y. Lagrée, L. Staron, and S. Popinet, The granular column collapse as a continuum: Validity of a two-dimensional Navier–Stokes model with a μ (I)-rheology, J. Fluid Mech. **686**, 378 (2011).
- [35] T. Man, H. E. Huppert, L. Li, and S. A. Galindo-Torres, Deposition morphology of granular column collapses, Granul. Matter 23, 59 (2021).
- [36] W. Sarlin, C. Morize, A. Sauret, and P. Gondret, Collapse dynamics of dry granular columns: From free-fall to quasistatic flow, Phys. Rev. E **104**, 064904 (2021).
- [37] V. Topin, Y. Monerie, F. Perales, and F. Radjaï, Collapse Dynamics and Runout of Dense Granular Materials in a Fluid, Phys. Rev. Lett. 109, 188001 (2012).
- [38] A. Bougouin and L. Lacaze, Granular collapse in a fluid: Different flow regimes for an initially dense-packing, Phys. Rev. Fluids 3, 064305 (2018).
- [39] L. Jing, G. C. Yang, C. Y. Kwok, and Y. D. Sobral, Dynamics and scaling laws of underwater granular collapse with varying aspect ratios, Phys. Rev. E 98, 042901 (2018).
- [40] B. Huang, Q. Zhang, J. Wang, C. Luo, X. Chen, and L. Chen, Experimental study on impulse waves generated by gravitational collapse of rectangular granular piles, Phys. Fluids **32**, 033301 (2020).
- [41] M. A. Cabrera, G. Pinzon, W. A. Take, and R. P. Mulligan, Wave generation across a continuum of landslide conditions from the collapse of partially submerged to fully submerged granular columns, J. Geophys. Res. Oceans 125, e2020JC016465 (2020).
- [42] M. Robbe-Saule, C. Morize, R. Henaff, Y. Bertho, A. Sauret, and P. Gondret, Experimental investigation of tsunami waves generated by granular collapse into water, J. Fluid Mech. 907, A11 (2021).
- [43] M. Robbe-Saule, C. Morize, Y. Bertho, A. Sauret, A. Hildenbrand, and P. Gondret, From laboratory experiments to geophysical tsunamis generated by subaerial landslides, Sci. Rep. 11, 18437 (2021).
- [44] W. Sarlin, C. Morize, A. Sauret, and P. Gondret, Nonlinear regimes of tsunami waves generated by a granular collapse, J. Fluid Mech. 919, R6 (2021).
- [45] N. H. T. Nguyen, Collapse of partially and fully submerged granular column generating impulse waves: An empirical law of maximum wave amplitude based on coupled multiphase fluid-particle modeling results, Phys. Fluids 34, 013310 (2022).
- [46] Q. Kriaa, S. Viroulet, and L. Lacaze, Modeling of impulse waves generated by a viscous collapse in water, Phys. Rev. Fluids 7, 054801 (2022).

SARLIN, MORIZE, SAURET, AND GONDRET

- [47] E. Noda, Water waves generated by landslides, J. Waterw. Harb. Coast. Eng. Div. 96, 835 (1970).
- [48] See Supplemental Material at http://link.aps.org/supplemental/10.1103/PhysRevFluids.7.094801 to access movies of the experiments.
- [49] M. Robbe-Saule, Modélisation expérimentale de génération de tsunami par effondrement granulaire, Ph.D. thesis, Université Paris Saclay, 2019.
- [50] P. Li, D. Wang, Y. Wu, and Z. Niu, Experimental study on the collapse of wet granular column in the pendular state, Powder Technol. **393**, 357 (2021).